

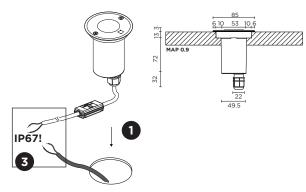
PB19-010-350-00_v2

1

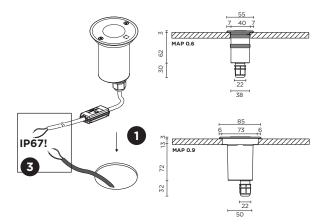


Without ground housing

A. Attached to the floor (or wall, for wall mounting).



B. Rests on the stainless steel borders of the fixture.



MOUNTING INSTRUCTION WITHOUT GROUND HOUSING

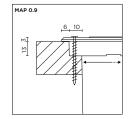
- A. Attached to the floor (or wall, for wall mounting).

(4)

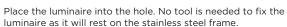
(4

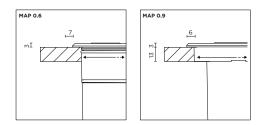
Use the screws (included) to attach the luminaire to the floor or wall. Make sure to measure correctly so that you can screw into a hard material.

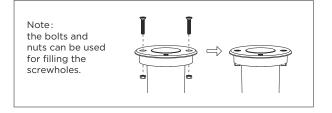
This type of installation is not possible for MAP 0.6.



B. Rests on the stainless steel borders of the fixture.







WEVER & DUCRÉ BV Spinnerijstraat 99/21, 8500 Kortrijk, Belgium weverducre.com

2







light source

5

.

2

To replace the light source please contact your Wever & Ducré customer service contact point.



This luminaire contains a light source with the energy class F.





WEVER & DUCRÉ BV Spinnerijstraat 99/21, 8500 Kortrijk, Belgium weverducre.com

3